# Stepping In, Stepping Out


## Step 1: Engage.

Choose a photograph based on content you are teaching that is age appropriate for your students.

#### Step 2: Step In, Step Out.

**Step In:** Have students "Step In" to the photo using the visual thinking strategy See Think Wonder to interact with the content in the photo.

**Step Out**: Have students Step Out of the photograph. This time, use the See, Think, Wonder strategy to notice the photo from the perspective of the photographer.



## **Step 3: Create**


Have students compose a photograph that enhances a piece of original writing, a current topic, or a selection of text.

## Stepping In:

View Content as a Consumer

## **Stepping Out:**

View Content as a Colleague



#### Step 4: Assess

Assess students on their ability to Step In and Step Out of a new photo independently.

# **Teacher Edition**

The Institute for Arts Integration & STEAM

# Stepping In, Stepping Out

## Step 1: Engage.

Select a photograph from the collection provided.

### Step 2: Step In, Step Out.

**Step In:** "Step In" to the photo using the visual thinking strategy See Think Wonder. What do you see? What do you think? What do you wonder?

Step Out: Now, Step Out of the photograph. This time, use the See, Think, Wonder strategy to notice the photo from the perspective of the photographer.

What do you see? What do you think?


What do you wonder?


## Stepping In:

View Content as a Consumer

# **Stepping Out:**

View Content as a Colleague





### **Step 3: Create**

Compose a photograph that enhances a piece of your own writing, a current topic, or a selection of text from a book or article you've read.

Then, Step In and Out of your new photograph. Write down your observations.

### Step 4: Assess

How did you feel you did at Stepping In and Out of your new photo?

# Student Edition

The Institute for Arts Integration & STEAM